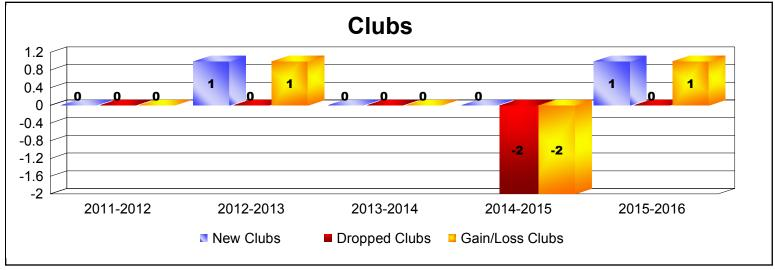
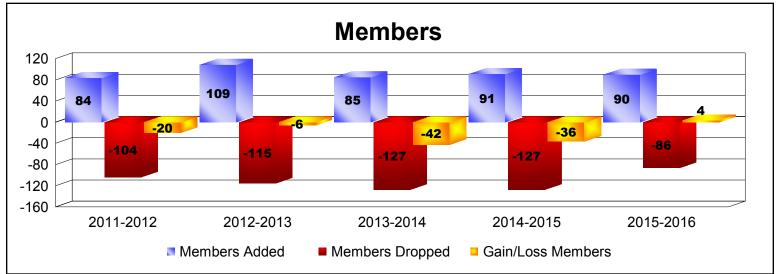
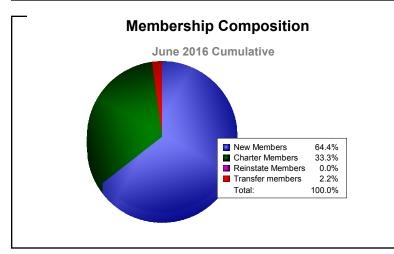
District 107 H

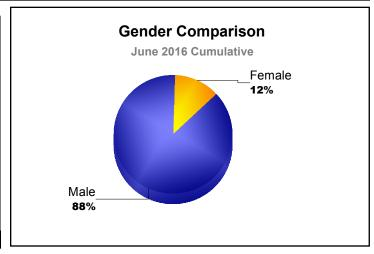
As of June 2016 Cumulative

Year	New Clubs	Dropped Clubs	Gain/ Loss Clubs	New Members	Charter Members	Reinstate Members	Transfer Members	Total Member Added	Total Members Dropped	Gain/ Loss Members
2011-2012	0	0	0	78	0	0	6	84	-104	-20
2012-2013	1	0	1	76	26	0	7	109	-115	-6
2013-2014	0	0	0	77	1	2	5	85	-127	-42
2014-2015	0	-2	-2	81	0	2	8	91	-127	-36
2015-2016	1	0	1	58	30	0	2	90	-86	4
Average	0	0	0	74	11	1	6	92	-112	-20









MBR0065 Page 1 of 1 9/15/2016 10:42:30AM